**Specifications** 

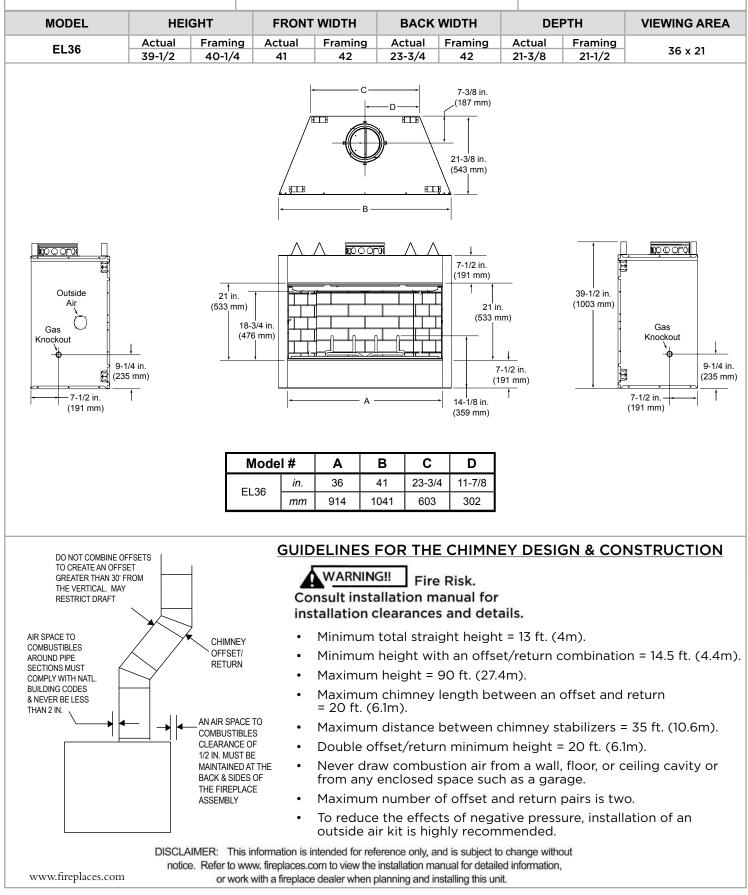


Please consult the manufacturer's installation manual for all details and requirements before making a final design layout decision.

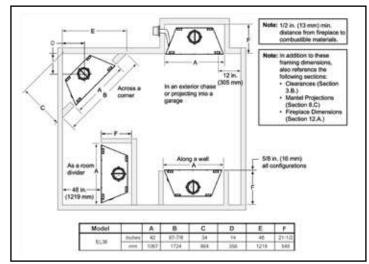
Element-EL36

Element-EL36

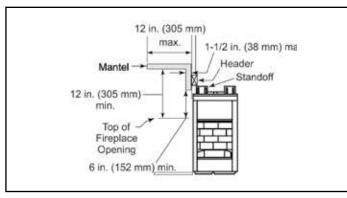
Woodburning Fireplace



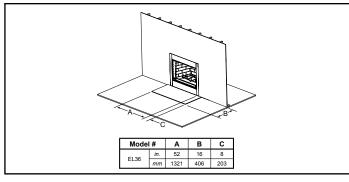
# FIREPLACE LOCATIONS AND DIMENSIONS



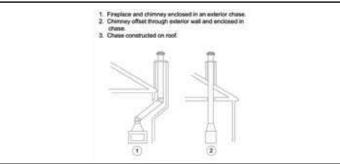
#### MANTEL PROJECTIONS



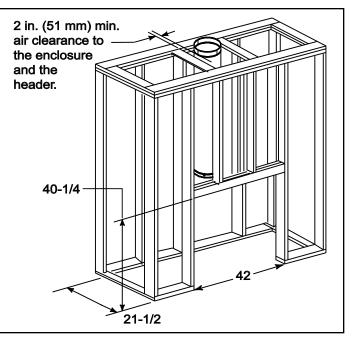
# HEARTH EXTENSIONS



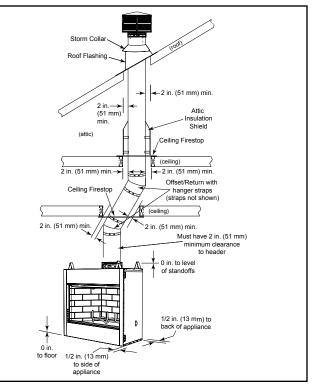
### CHASE CONSTRUCTION



## FRAMING



#### **CLEARANCE TO COMBUSTIBLES**



| PRODUCT LISTING CODES |          |
|-----------------------|----------|
| US                    | UL 127   |
| CAN                   | ULC-S610 |
|                       |          |

Product information provided is not complete and is subject to change without notice. Product installation must adhere strictly to instructions accompanying product to avoid risk of fire and potential injury.

Additional information can be found online at www.heatilator.com



# 

A brand of Hearth & Home Technologies, Inc. Lakeville, MN Phone: (800) 927-6841 Web: www.heatilator.com